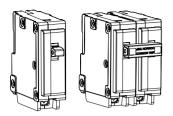
Miniature Circuit Breaker



Installation Instructions

Notice d'installation

Instrucciones de montaje

Noark

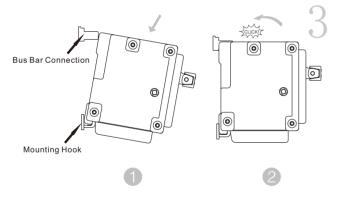
B2R



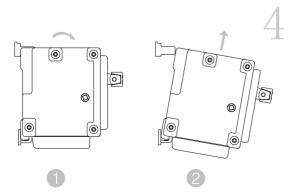
DO NOT ATTEMPT TO INSTALL OR PERFORM MAINTENANCE ON EQUIPMENT WHILE IT IS ENERGIZED. DEATH, SEVERE PERSONAL INJURY, OR SUBSTANTIAL PROPERTY DAMAGE CAN RESULT FROM CONTACT WITH ENERGIZED EQUIPMENT. ALWAYS VERIFY THAT NO VOLTAGE IS PERSENT BEFORE PROCEEDING WITH THE TASK, AND ALWAYS FOLLOW GENERALLY ACCEPTED SAFETY PROCEDURES.

NOARK IS NOT LIABLE FOR THE MISAPPLICATION OR MISINSTALLATION OF ITS PRODUCTS

B2R

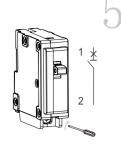


B2R



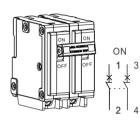
Single-wire connection

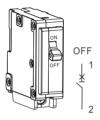
Cable 1	a≥6mm b≥2.8mm
Wire 1	#14AWG-#8AWG (2.5mm²-10mm²)
(20 lb·in(2.3 N·m)

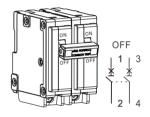


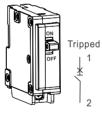
B2R

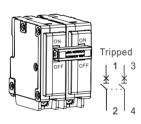












B2R

Noark



In order to protect the environment, when the product or its components are scrapped, please dispose of it as industrial waste or hand it over to the recycling station for disaggregation, recycling and reuse according to relevant national regulations.

Printed with environmentally-friendly paper Copyright NOARK.All Rights Reserved

www.noark.cn

12/2023